
Ірина ГОРЕЦЬ

AHFAIÚGBKA MOBA ENGLISH

Pupil's Book

1

Підручник для 1 класу закладів загальної середньої освіти (з аудіосупроводом)





УДК 811.133.1(075.2) Г67

* 4



© І. Ф. Горець, 2018 © УОВЦ «Оріон», 2018

 Σ

 Σ



Units	Structures	Vocabulary
Unit 1 I am Sam (pp. 6–33)	Hello, friends! Hi, Sam! Bye, friends! Gooodbye, Sam! Shake your hands! Wave your hands! Good morning! Good afternoon! Good evening! Nice to see you! Who are you? I am Sam. What is your name? My name is Sam. Show me your friends. This is Tim. This is Tom. Who is he / she? What is his / her name? He / She is my friend! I don't know! Nice to meet you. Nice to meet you too. I love my mother and father! How are you? I am fine, thank you! Oh, dear!	Hi, Hello, Bye, Goodbye, I, you, he, she, this, name, Who, What, How, am, is, are, my, your, his, her, to shake, to wave, to show, to say, to see, to listen, to repeat, to look, to sing, to love, to do, to draw, to act, happy, nice, fine, sad, a hand, a mother, a father, a sister, a brother, a friend

Unit 1 Review (pp. 34-35)

	Oh! And I see a cat. What is this? It is my doll.	Oh, and
	Welcomel Thank yould pold Superl	
	Welcome! Thank you! Look! Super! This is my robot. This is a puzzle.	a cat, a
	· ·	a teddy
IIIn o	I have got a book. a ball. a robot. a teddy bear and a bunny. Let's play with the ball.	a compu
Unit 2	, , ,	a robot,
Let's play!	Please, give me this baloon! OK! Take it! Take this balloon, please! Thank you!	a plane,
(200 000 000)	,	a kite, a
(pp. 36-63)	This is for you, Danylo! I like this present! Is it a plane? Is it his kite? – Yes. / No.	a toy ho
	13 it a plane: 13 it 1113 kite: — 163.7 No.	a pencil,
	Come to my place! Happy Birthday! It is great!	a pizza,
	I can draw! It can talk! Can I have a cake?	to have
	Yes, please!	to talk, c
	i	

Oh, and, it,
a toy, a bike, a car, a doll,
a cat, a dog, a bunny,
a teddy bear, a board game,
a computer, a puzzle, a ball,
a robot, a book, a clown,
a plane, a train, a ship,
a kite, a present, a balloon,
a toy house, a birthday party,
a pencil, a cake, a salad,
a pizza, place, great,
to have got, to give, to take,

Unit 2 Review (pp. 62-65)

Units	Structures	Vocabulary		
Unit 3 My holidays (pp. 68–95)	Trick or treat! Open! What can you see there? Is it about a superman? Yes. / No. It is about Robin Hood. Let's watch TV! Let's make a postcard. Let's make a mask. Let's draw a dog. Let's colour it brown. Happy New Year! I have orange boots on. She has a pink dress on. Merry Christmas! all the day Hey! Look at the pet! Oh! It is a good idea! Let's go to the pet shop! Wow! It is so nice / fluffy! Is it a tiger? Yes, it is! No, it is not! I love animals!	black, yellow, red, a cat, a pumpkin, a candy, to open the door, to open the box, to open the book, a favourite cartoon, a favourite toy, long, short, a tail, ears, small, big, a small tree, a big tree, blue, grey, brown, green, a skirt, a jacket, trousers, boots, a beautiful fir tree, to jump and dance, a white snowflake, a parrot, a hamster, a kitten, a puppy, a giraffe, a fox, a wolf, a lion, a tiger, a monkey		
Unit 3 Review (pp. 96-97)				

\\				
Unit 4 School life (pp. 98–125)	Come to the blackboard! Say the letters. Say the numbers. a desk – desks How old are you? How old is he? How old is she? I am six. She is six. He is seven. Sit down! Let's count! Let's play! Let's sing! Let's go! Where are you? I am here! Here you are! Where are you from? I am from Ukraine. Where is he / she from? He / She is from My father is a doctor. Is he / she a doctor? Yes / No Mr – Mister Mrs – Missis	a bag, a blackboard, a desk, chair, a pencil box, a dog, a pen, a copybook, a teacher, a pupil, school, children, Ukraine, the UK, the USA, a doctor, a pilot, an artist, a vet, a singer, read, swim, draw, dance, run, ride a bike, play football, play the piano.		
	Yes. / No. Mr – Mister Mrs – Missis	play the piano,		
	He can swim. She can swim. We can swim. They can swim.	clap your hands, stamp your feet		
	My friend can draw well. Lucky can run well.			


Unit 4 Review (pp. 126-127)

 \Longrightarrow

 Σ

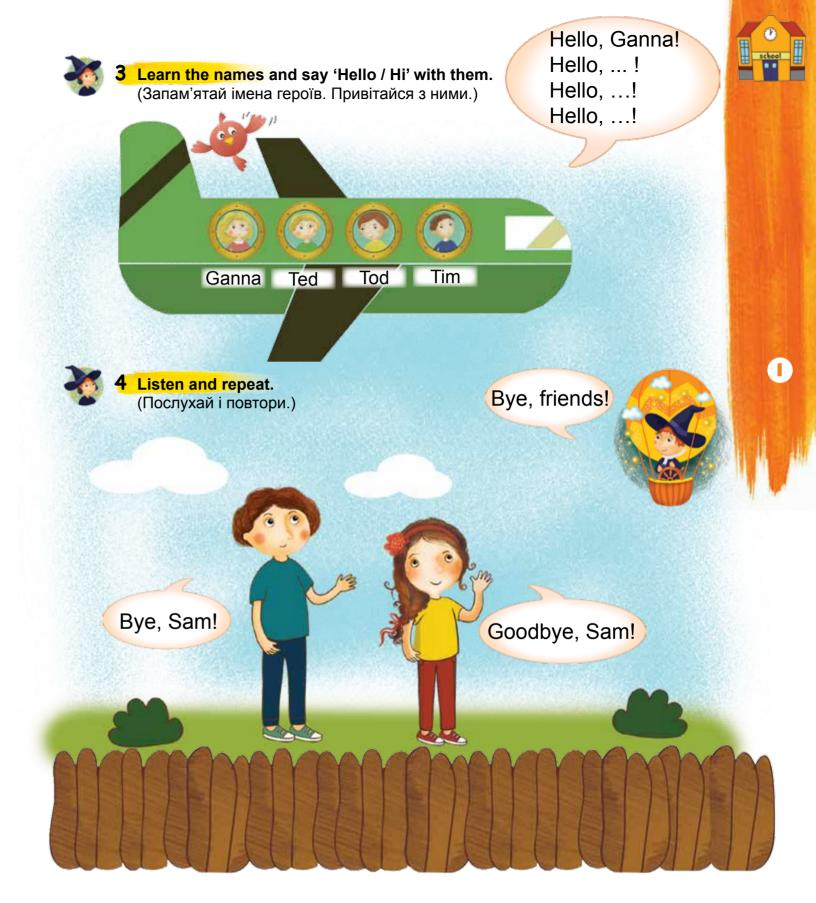
UNIT 1: I am Sam

Topic: Hello and Goodbye!





2 Say 'Hello' to your friends. (Скажи «Привіт» своїм друзям.)





5 Say 'Bye' to your friends. (Скажи «До побачення» своїм друзям.)



6 Look, listen and repeat. (Подивись, послухай і повтори.)







a hand

Shake your hands

Wave your hands



Listen, sing and do! (Послухай, заспівай і виконай указані дії.)



Hello, friends! Shake your hands! Hi! Hello! Shake your hands!

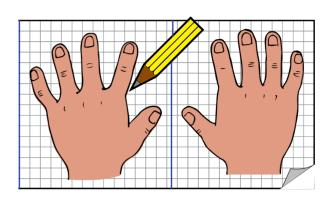




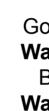


8 Draw your hands in your copybook.

(Намалюй у своєму робочому зошиті свої руки.)



Listen, sing and do! (Послухай, заспівай і виконай указані дії.)



Goodbye, friends! Wave your hands! Bye, goodbye! Wave your hands!



Засоби вираження:

Hello, friends! Hi, Sam! Bye, friends! Gooodbye, Sam! Shake your hands! Wave your hands!





Topic: Nice to see you!



1 Listen and repeat. (Послухай і повтори.)

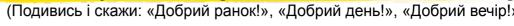




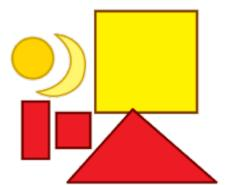




2 Look and say 'Good morning!', 'Good afternoon!' or 'Good evening!'. (Подивись і скажи: «Добрий ранок!», «Добрий день!», «Добрий вечір!».)



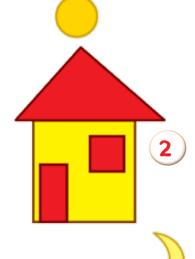


















3 Listen, repeat and act. (Послухай, повтори та розіграй.)

Good morning, Mary!Nice to see you!

-Good morning, Bob!
Nice to see you too!





4 Let's sing! (Заспіваймо!)



Good morning!
Good morning!
Good morning to you!
Good morning!
Good morning!
Nice to see you!





5 Listen, look and point. (Послухай, подивись і вкажи.)

Good morning, Mary! Nice to see you!

Good afternoon, Sam! Nice to see you!

Good evening, Sam! Nice to see you!

Goodbye, Bob!

Засоби вираження:

Good morning!
Good afternoon!
Good evening!
Nice to see you!









Topic: Who are you?



1 Listen, point and repeat. (Послухай, укажи та повтори.)





2 Say 'Hello' to everyone in exercise 1. (Скажи «Привіт, ...» усім героям у вправі 1.)

- Hello, Mykola! Hello, Ganna! Hello, ...



3 Answer and sing. (Дай відповідь і заспівай.)











4 Listen and complete. (Послухай і доповни.)





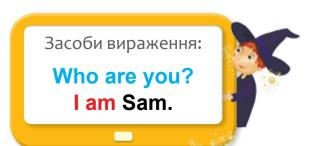
5 Listen. Look and point. (Послухай. Подивись і вкажи.)





6 Listen and complete. (Послухай і доповни.)

- Who are ... ?
- Nice to see ...!
- Nice to see you ...!
- Good ...!
- Good ...!
- Good ...!
- Wave your ...!
- Shake your ...!
- I am




Topic: What is your name?



1 Listen and repeat. Say it with your names. (Послухай і повтори. Скажіть це зі своїми іменами.)





- This is Danylo.
- This is Bob
- This is Mary.



- 3 Ask your partner to show you his / her friends in the class. Act. (Попроси напарника показати тобі його / її друзів у класі. Розіграй.)
 - Show me your friends.
 - This is Olesia. This is Vania. This is Tania...
 - Nice to see you, Olesia! Nice to see you, Vania!
 Nice to see you, Tania! ...







5 Let's sing! Use your names in the song! (Заспіваймо! Використайте ваші імена в пісні.)

Good morning! Good morning! My name is Ganna!

What is your name? What is your name?

Good morning, Ganna! My name is Sam! This is my name! This is my name!

Засоби вираження:

What is your name? My name is Sam. **Show me** your friends.

This is Tim.


This is Tom.



Topic: Who is he? Who is she?

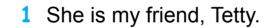








3 Listen, point and say. (Послухай, укажи та скажи.)



2 He is my friend, Alex.

3 She / He is my friend, Ganna.

4 She / He is my friend too, Danylo.




4 Show us and name your friends in the class. (Покажи та назви своїх друзів у класі.)

She is my friend, Olesia. He is my friend, Vania...





5 Listen and repeat. (Послухай і повтори.)



- What is **her** name?
- Her name is Ganna.



6 Listen, repeat and act. (Послухай, повтори та розіграй.)

- What is **his** name?
- His name is Danylo.







Listen, look and answer.

(Послухай, подивись і дай відповідь.)

- Who is he?
- What is his name?



- Who is she?
- What is her name?
- **–**



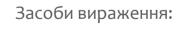
8 Let's sing. (Заспіваймо!)



What is his name? His name is Ted. This is his name. This is his name.



What is her name? Her name is Mary. This is her name. This is her name.



Who is he / she? What is his / her name? He / She is my friend!







Topic: I love my family





2 Listen and act. (Послухай і розіграй.)







3 Listen and complete. Compare the pictures.

(Послухай і доповни. Порівняй малюнки.)



This is my This is my \dots . And this is my





4 Listen and complete. (Послухай і доповни.)



- This is my friend, Tim.



- This is my brother,



Danylo!

- Nice ...



5 Look and say as in the example. (Подивись і скажи, як у прикладі.)



I love my family!
I love my...

mother and father



... and ...





... and ...





... and ...





6 Let's sing! (Заспіваймо!)

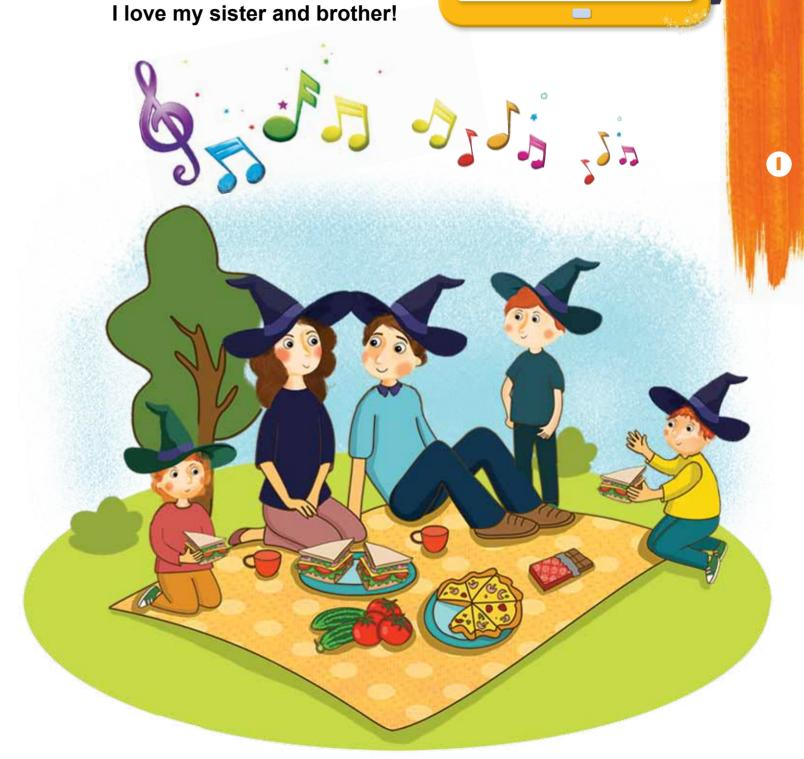
I love my family

Mother, father, sister, brother
Hand in hand with one another!
I love my mother and father,

Засоби вираження:

Nice to meet you. Nice to meet you too.

I love my mother and father!



Topic: Be happy!



1 Listen, repeat and draw correct smiles.

(Послухай, повтори та намалюй (у зошиті) відповідний смайлик.)







happy



Sorry!





2 Listen, repeat and act. Who says it? Show the correct smile.

(Послухай, повтори та розіграй. Хто це каже? Покажи відповідний смайлик.)





- Hi! Nice to see you!
- Hello! I am happy!



3 Choose 2 phrases for the pictures. (Обери 2 фрази до малюнка.)

- I am happy!
- I am sad.
- Sorry!





4 Sing and point. (Заспівай і вкажи.)



- What is that?
- Oh, I am sad!
- Oh, sorry,Dear Molly!





- Oh, Hello! - Hi! Hello!
 - Be happy,Dear Peppy!





- 5 Listen, repeat and complete. (Послухай, повтори та доповни.)
 - Hi, Danylo! How are you?
 - Hi, Mary! I am fine, thank you!



- Hi, Mary! How ... ?
- Hi, ...! ...!



6 Listen and act. Who answers? (Послухай і розіграй. Хто відповідає?)





Say all 'Hi!...' and 'Bye!...' phrases to the kids below and to your friends. (Скажи фрази привітання і прощання дітям на малюнку та своїм друзям.)

- Hi, Tom! How are you?
- Hi, Ganna! I am fine, thank you!
- Good evening, Tim!
- Good evening, Ganna!
- Hello, Tom!
- Hello, Danylo!
- Good morning, Ganna!
- Good morning, Danylo!
 - Good afternoon, Ganna!
- Goodbye, Tom! Good afternoon, Tim!
- Bye, Ganna!
- Be happy!

– Nice to see you, Danylo!

Засоби вираження:

I am fine, thank you!

How are you?

Oh, dear ...!

Be happy!

Sorry!

- Nice to see you, Ted!



UNIT (REVIEW TO TO THE Y I POSALIA)



1 Listen, choose the picture and say phrase 1) or 2).

(Послухай, обери відповідний малюнок і фразу 1) чи 2.)

How are you? 1) It is a pity!

2) I am fine, thank you!

Hello! 1) Hi!

2) I am Sam.

What is his name? 1) His name is Sam.

2) Good evening!

Who are you? 1) I am fine, thank you!

2) I am Lucky the Dog.

Good afternoon! 1) Good morning!

2) Good afternoon!

This is my friend,

1) Nice to see you, Tetty.

Mary.

2) Nice to see you too.

Who is she? 1) He is my brother, Danylo.

2) She is my sister, Ganna.

Bye, Sam! 1) Goodbye, Mary!.

2) Good evening!








UNIT 2: Let's play!

Topic: What is this?



1 Listen and repeat. (Послухай і повтори.)





2 Listen, repeat and act. (Послухай, повтори та розіграй.)

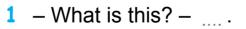







3 Look, listen and answer. (Подивись, послухай і дай відповідь.)








2 – What is this? –



3 – What is this? –




4 Listen and repeat. (Послухай і повтори.)





5 Listen and act. (Послухай і розіграй.)





6 Say what you see in the picture. (Скажи, що ти бачиш на малюнку.)

- I see a cat. I see...



7 Listen, point and play. (Послухай, укажи та пограй.)

I see a cat.

I see a cat and a dog.

I see a cat, a dog and a doll.

I see a cat, a dog, a doll and a bike.

I see a cat, a dog, a doll, a bike and a car.

Засоби вираження:

Oh!

And...

I see a cat.

It is my doll.

What is this?





Topic: Thank you!



1 Listen, repeat and act. (Послухай, повтори та розіграй.)





2 Listen and answer. (Послухай і дай відповідь.)

Good morning! - ...! - Good afternoon! - ...! - Good evening! - ...!
Welcome! - ...! - Welcome! - ...! - Welcome! - ...!

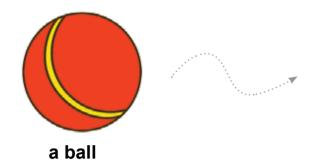




4 Guess the phrases of the parents in the picture above and say. (Здогадайся про фрази батьків на малюнку вище та скажи.)



5 Listen and repeat. (Послухай і повтори.)





This is a ball.

I see a ball.

This is a board game. I see a board game.



6 Listen, repeat and point. (Послухай, повтори та вкажи.)

-Look! This is my computer.


This is my robot!

This is a puzzle.

This is a ball.

This is a board game.

-Super!



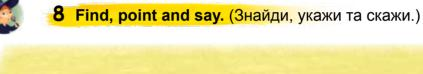


Засоби вираження:

Welcome!
Thank you!

Look!
Super!

This is my robot.
This is a puzzle.






Topic: I have got a clown



1 Listen and repeat. (Послухай і повтори.)





2 Listen, repeat and point. (Послухай, повтори та вкажи.)

- I have got a doll.
- I have got a ball!
- I have got a bike.
- I have got a teddy bear and a bunny.
- I have got a robot! Let's play!
- I have got a book.





3 Listen and point. (Послухай і вкажи.)

- Show me a clown.
- Show me a bike.
- Show me a ball.
- Show me a book.
- Show me a bunny.
- Show me a teddy bear.
- Thank you!















4 Look at the picture and say you have got it.

(Подивись на малюнок і скажи, що маєш це.)





5 Listen, repeat and point. Look and answer.

(Послухай, повтори та вкажи. Подивись і дай відповідь.)

I have got a doll.

You have got a clown.

It has got a ball!

She **has got** a teddy bear

and a bunny.

Let's play with the teddy bear!

He has got a car!

Who has got a doll?
Who has got a clown?
Who has got a ball?
Who has got a teddy bear?
Who has got a bunny?
Who has got a car?

Let's play with

the clown!!



6 Imagine you are in the picture above. Ask to play with all the toys.

(Уяви, що ти на малюнку вище. Запроси пограти з усіма іграшками.)

Let's play with the bunny.
 Let's play with the...

Засоби вираження:

have got a book.

You have got a ball.

It has got a robot. He has got a teddy bear.

She has got a bunny.

Let's play with ...!



Let's sing! Say what toys you have got.

(Заспіваймо! Скажи, які іграшки ти маєш.)





I have got a teddy bear,
You have got a doll.
He has got a clown,
She has got a ball.
Show me this toy, please!
Let's play with the ball, Liz!







Topic: Give me the toy, please!



1 Listen, repeat and do. (Послухай, повтори та виконай указані дії.)



- Give me the toy!

- Take the toy!



2 Listen, repeat and complete. (Послухай, повтори та доповни.)

- Give me the
- Take the



!

- Give me the
- Take the



and and



– Thank you!



3 Listen and repeat. Complete with 'Thank you!' and act.

(Послухай і повтори. Додай «Дякую!» та розіграй.)

- Give me the Teddy bear!
- Take it!
- Thank you!
- Give me the cat!
- Take it!
- **–** ... !
- Give me the dog!
- Take it!
- **–** ... !



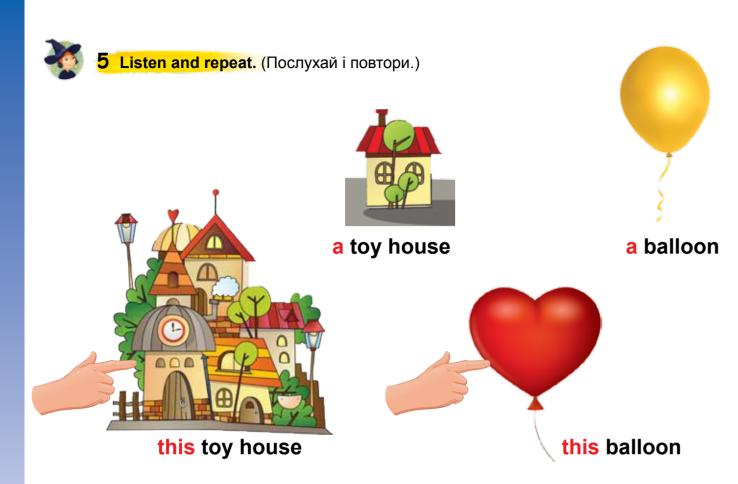


4 Listen, repeat and act.

(Послухай, повтори та розіграй.)

- Give me the clown, please!
- Take it!
- Thank you!
- Give me the robot, **please!**
- Take it!
- Thank you!
- Give me the car, **please!**
- Take it!
- Thank you!







6 Listen, repeat and point. Act it with the toys. (Послухай, повтори та вкажи. Розіграй це з іграшками.)

- What is it?
- It is a toy house!
- What is it?
- It is a balloon!
- Give me this balloon, please!
- OK! Take it!
- Let's play with this toy house!
- OK!





Point to all the toys in the picture. Say 'I see this'.

(Укажи всі іграшки на малюнку. Скажи: «Я бачу цей / цю ... ».)

- I see this car. I see..



8 Listen and sing. (Послухай і заспівай.)

Give me this bunny!
Give me this cat, please!
Give me this balloon!
Give me this dog, Liz!

Give me this clown!
Give me this robot, please!
Give me this toy house!
Give me this car, Liz!

Take this bunny!

Take this cat, please!

Засоби вираження:

Give me this toy, please!

OK!

a toy - the toy

this toy

Take this toy, please!

Take this balloon!

Take this dog, Alex!

Take this clown!

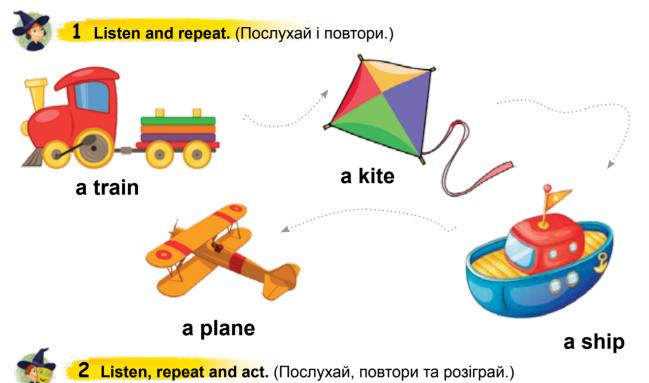
Take this robot, please!

Take this toy house!

Take this car, Alex!



Topic: I like this toy!



- Look! A plane, a train, a ship, a kite...OK! I like this robot.
- Toys



3 Listen, point and say it in chain. What toy do you like?

(Послухай, укажи та скажи по черзі. Які іграшки тобі подобаються?)

- 1 like this teddy bear! And you?
- 2 I like this house! And you?
- 3 I like this car! And you?
- 4 I like this plane! And you?
- 5 I like this dog.
 And you?
- 6 I like this ship. And you?
- 7 I like this baloon! And you?
- 8 I like this train! And you?
- 9 I like this kite. And you?
- 10 I like this bike. And you? ...














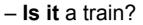












- No!
- **Is** it a plane?
- Yes!







Look!
I see a kite and a plane!
Let's sing and play!
Let's sing and play!

I like this kite,
I like this plane!
Let's sing and play!
Let's sing and play!

A ship and a car,
A bike and a train,
Let's sing and play!
Let's sing and play!

I like this ship,
I like this train!
Let's sing and play!
Let's sing and play!







- Is it his plane? Yes. / No.
- Is it her train? Yes. / No.
- Is it his kite? Yes. / No.
- Is it her ship? Yes. / No.

Topic: My birthday party



1 Listen and repeat.

(Послухай і повтори.)





a birthday party

Come to my place!

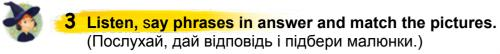


2 Listen, repeat and act. (Послухай, повтори та розіграй.)










- 1 I have a birthday party! Come to my place!
- 2 This is for you!





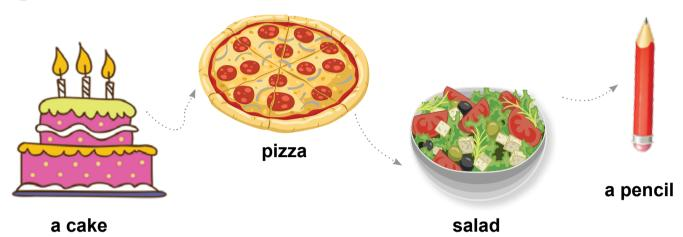


- I have a birthday party! Come to my place, Sam!
- Thank you! Happy birthday!

Topic: Can I have a cake?



1 Listen and repeat. (Послухай і повтори.)



AB

2 Listen, repeat and act. (Послухай, повтори та розіграй.)

